
### Flipping the Classroom: Pedagogy Meets Technology

#### William Kiker

Liberal Arts & Science Academy
Austin, TX



#### Do Now:

- Take one of the video guides on your table.
   We may need to share!
- Answer the questions as you watch:"What the Kids are Saying"

**Video Credit:** Students featured were enrolled in Mr. Gonzales' Chemistry class and my Algebra 2 at Austin High School during the 2011-2012 year.




#### Do Now:

• What advantages/disadvantages did you note about the "flipped classroom" model?

• How is the "flipped classroom" model *different* than the traditional model?

#### "Flipping the Classroom"



Conceptually vs. Logistically

#### Setting the Intention

Who: How can we as...

What: Do...

Why: So that ...

- There are **many** reasons for coming to this session!
- What's yours?

#### One of Many Definitions...

Flipping the Classroom: (v) changing the instructional approach to provide appropriate resources for students at home in order to capitalize on effective thinking opportunities only available within the *social construct* of the classroom.

### Mythinformation about Flipping the Classroom



# A flipped classroom is inherently better than a traditional classroom.




# Flipping your classroom will make you a better teacher.



# My videos need to be professional and perfect when launched.



# I can just record my lecture and put it online for students to watch.



"It's a clear case of RLS: Repetitive Lecture Syndrome."

## Video lessons are the best way to present new material.



### Brainstorming:


#### Think/Pair/Share:

- What is a lesson that you teach that just
   CANNOT be substituted by a video? Why?
- In preparation for that lesson, is there something that students can do **independently** to be more successful *during* the lesson?

# If I flip my classroom, I will have to repeat myself less.



### Video lessons for homework means more independent student work in class.




# I have to be a technological wizard to flip my classroom.



### If I flip my classroom, students will experience sudden and dramatic increases in mastery.



### I don't have time to flip my classroom.



### If I were to flip...

#### The Next Steps:

- Create a **To-Do List** of things that you would need to do or have done in order to implement this technique next year.
- Take a few minutes on your own and then **share** with your table.

### Technology Inventory

- What **type** of technology is appropriate for my specific content?
  - Document camera
  - Camcorder with tripod
  - Tablet (for capturing writing on computer)
  - Screencasting software
  - Video editing software
  - iPhone/iPad apps

### How do I get started? (without flipping out)

• Resources and example videos are available at this presentation's website:

flippedclassroomonramps.weebly.com

